



Bishop Beale Duncan

PRIME PUBLIX OUTPARCEL AVAILABLE



GROUND LEASE

+ GL Rate: Call for Pricina

+ Parcel Size: 1.4 Acres + Building SF: 4,753 SF

+ Zoning: PD

+ Uses: QSR, Gas, Restaurant,

Financial Services



Highlights

- Superior sub-market demographics 70,000 population with \$110,000 household income in a 3 mile radius
- Building was a former Bank of America fronting a Publix anchored shopping center
- A traffic light will be installed along Lithia Pinecrest Rd to provide a direct access to the outparcel and Publix
- Frontage: 415' along Lithia Pinecrest Rd
- Co-Tenants include:













BUFFY GILLETTE

Broker Associate (407) 734.7205 Buffy@BBDRE.com

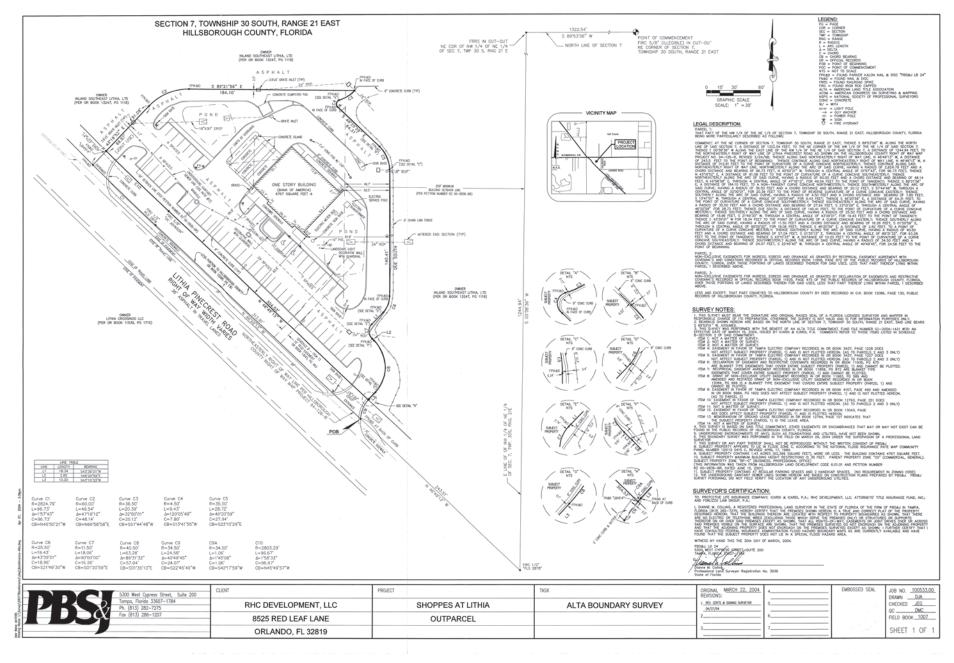


BISHOP BEALE DUNCAN

250 N. Orange Ave., Ste. 1500 Orlando, FL 32801 + (407) 426.7702

www.BBDRE.com

Survey



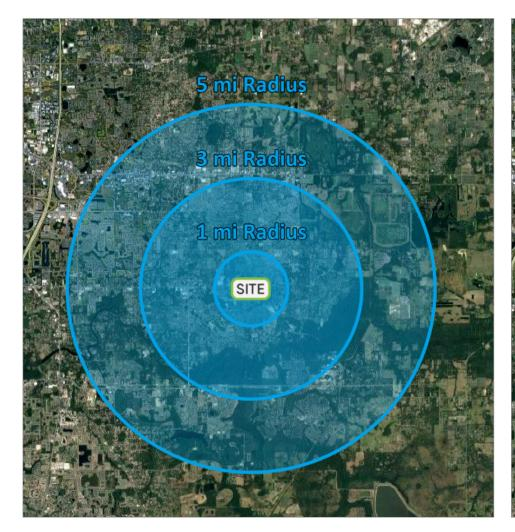


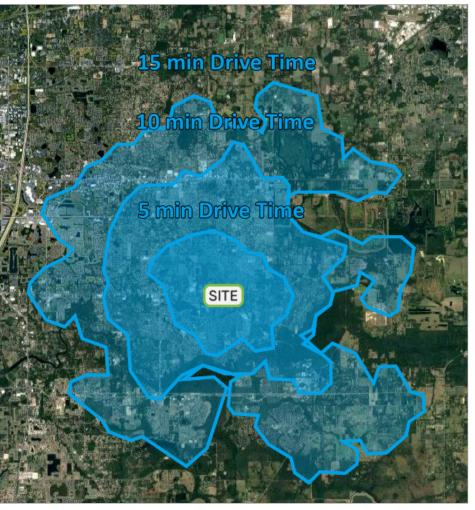
Points of Interest Map





Demographics





Radius	Population	HH Income	Businesses	Employees
1-Mile	8,439	\$117,681	505	2,796
3-Mile	69,324	\$109,428	2,668	13,830
5-Mile	17,322	\$97,646	7,282	42,198

Drive Times	Population	HH Income	Businesses	Employees
5-Minutes	20,702	\$122,886	912	5,112
10-Minutes	79,159	\$102,121	3,339	17,146
15-Minutes	160,591	\$98,316	6,977	41,024

